

Reference Guide Hyperscalers with LeoFS



Tuesday, 28 November 2023



1 CONTENTS

2	Introduction
3	Solution architecture
	LeoFS Structure
4	Characteristics
	No Bottleneck
	File-level N+M Erasure Coding6
	Enterprise Features
5	Test Environment7
	Test Environment Diagram7
	Network Topology7
	Hardware Configuration7
	Dashboard8
	NAS File system
	Nload Network throughput test8
	Test Result9
	Sequential Filesystem Read Test10
	Filesystem Management10
	Block SAN ISCSI
6	Recommended hardware11
	S6P 3.5" S24P-5U



	S5XQ 2.5" D53XQ-2U	12
	S6Q D54Q-2U	12
	S5P T22P-4U	12
	S2PL D51PL-4U	13
	S2P T21P-4U	13
7	Successful cases	14
	Successful Case 1 Biopharmaceutics	14
	Successful Case 2 Al Research	15
	Successful Case 3 Al Protein Design	15
8	References	16



2 INTRODUCTION

LeoFS is market proven parallel file system for different types of I/O intensive workloads.

- One cluster for file, block and object-based storage
- Market proven more than 1 EB capacity deployment
- Sustainable high performance aggregated, no limit
- ♦ N+M erasure coding up to 94% capacity utilization
- Easy scalability with no downtime or reboot
- ♦ More reliable vs. traditional and open source file systems
- ♦ Worry-free 24/7 customer support and management

LeoFS is fully POSIX-Compliant and compatible with all software applications, x86 based servers and IP networks. It is used in almost all industries and has hundreds of customers:

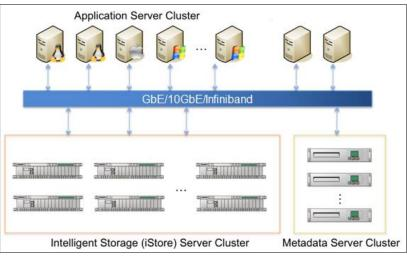
- ✤ AI Machine Learning ad Big Data
 - Scientific Computing
 - Life Science
 - Biopharmaceutics
 - Genomics
 - Cryo-electron Microscopy
 - Satellite Imaginary/Observatory
 - Geographical Data and Mapping
 - Meteorology/Climate
- ✤ Oil and Gas

•

- Video Surveillance
- ✤ Media and Entertainment
- ✤ Higher Education
- Telecom and Internet

3 SOLUTION ARCHITECTURE

LeoFS Structure



p +61 1300 113 112 einfo@hyperscalers.com



LeoFS is a full POSIX compliant storage. It comes with native clients for Linux, Windows and macOS, all kernel modules that do not require any patches, using only commodity hardware.

With LeoFS, data files are transparently distributed over multiple nodes. By simply increase the number of servers and disks in the cluster, you can seamlessly scale the file system's throughput and capacity to the needed level, all being aggregated in a single namespace.

LeoFS was written to break away limitations from traditional storage solutions. It does not include concepts from legacy algorithms or other open source coding. The file system provides high performance for all workloads including big and small files, intensive reads and writes (random or sequential) and metadata heavy. Below is single cluster threshold.

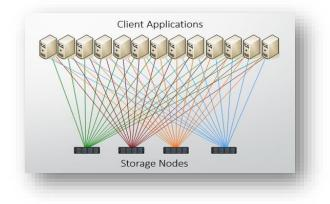
	Theoretical	Actual Deployment
Storage nodes	10,000	333
Metadata servers	256	32
System capacity	EB	95PB
Number of files	Unlimited	50 Billion

LeoFS is software defined storage system, It doesn't depand on specific hardware or devices, so all storage server of hyperscalers can be used to build LeoFS system.

4 CHARACTERISTICS

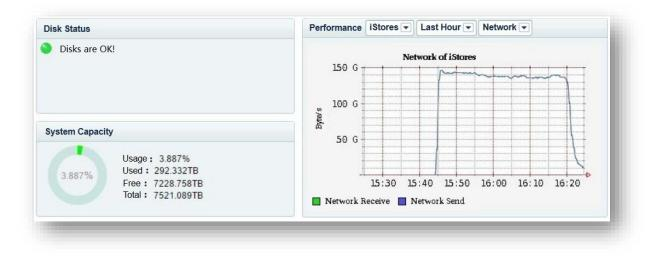
No Bottleneck

No controllers, gateways, nor distributors is required in LeoFS system and data files are transparently distributed over multiple nodes. All client applications communicate directly with all storage nodes.





einfo@hyperscalers.com



Customer on-site 7.5PB LeoFS system, consists of 102 nodes of 4U 24-bay storage servers, with totally 1,880 drives of 4TB SATA HDDs. Dual 10GbE network is used and provides an aggregated I/O close to 150GB/s. Average single drive write 75MB/s.

File-level N+M Erasure Coding

LeoFS supports N+M erasure coding data protection. Each data content is distributed on a file-level across different storage nodes. When N+2 is applied, cluster can sustain operation up to two simultaneous failures. User can set optimum data protection plans for different files. The capacity utilization ratio will be over 94% with EC 16+1. LeoFS provides self-monitoring and self-healing mechanism to ensure high data availability. LeoFS rebuilds only the files that are affected when hardware failure occurs and it uses all disk devices in the entire cluster to rebuild. It takes usually less than 20 minutes to rebuild one TB data. No downtime nor reboot required.

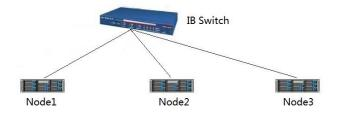
Enterprise Features

- Load balance switch, hardware evenly share system workload
- Runs on platforms such as x86, OpenPOWER, ARM, and Xeon Phi
- Provides access interfaces like Samba, NFS, FTP, HTTP, iSCSI, S3 etc.
- Support for group/user ACLs and quota
- Fully active network with automatic failure detection
- Supports Infiniband, GigE, multiple subnet and bonding
- Cold data sanity check, automatic repair, no downtime
- WORM directory, avoid modification of saved data

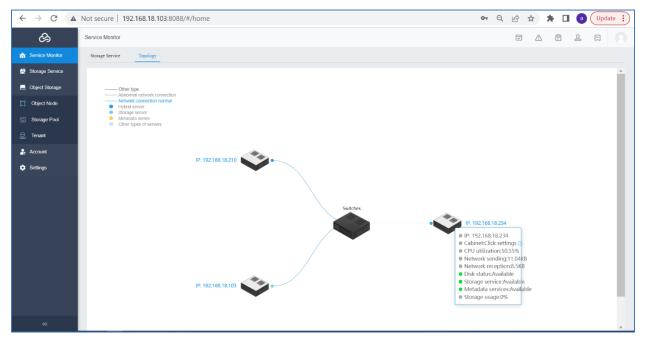


5 TEST ENVIRONMENT

Test Environment Diagram



Network Topology

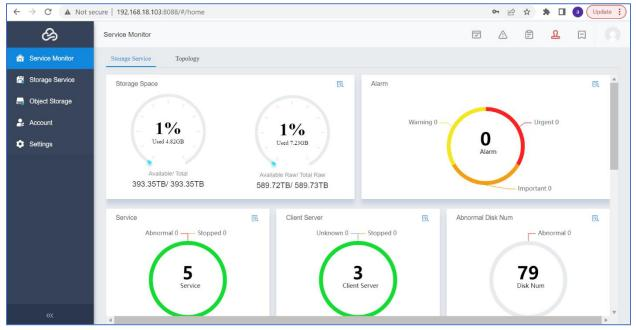


Hardware Configuration

Server Type	Configuration		Qty.
	CPU	2x Intel(R) Xeon(R) Silver 4210R CPU @ 2.40GHz	
	Mem	RAM – 4x Samsung 32 GB 3200MT/s M393A4G40AB3-CWE (128GB)	
Storage Server+Metadata Server	Network	1x OCP Mezz 40Gb QSFP 1 port Quanta ON 40GbE CX3PRO ConnectX-3 Pro VPI PCI-E X 8 Gen 3 35S2BMA0020 1 PORT 40G QSFP+	3
(QuantaPlex T22P-4U)	OS SSD drive	1x SATA SAMSUNG_MZ7LH960HAJR-00005 960GB (Centos 8.x)	
	Disk drive	22*SEAGATE ST4000NM0023 4TB NVMe SSD drives – 1x M.2 960GB Samsung EVO plus 1x PCIe HHHL 1.9TB Samsung PCIe	



Dashboard



NAS File system

The filesystem exposed via NFS is attached to the host nodes as a Network Attached Storage (NAS) data pool to validate the performance.

Troot@leofs1:/home/leofs1					
mpfs	63G	475M	63G	1% /run	
mpfs	63G	0	63G	0% /sys/fs/cgroup	
dev/mapper/cl-root	50G	6.3G	44G	13% /	
dev/mapper/cl-home	839G	7.3G	831G	1% /home	
dev/sda2	976M	189M	721M	21% /boot	
'dev/sda1	599M	6.8M	593M	2% /boot/efi	
mpfs	13G	36K	13G	1% /run/user/1001	
'dev/sdb1	7.3T	97M	6.9T	1% /leofs/data/sdb1	
/dev/sdc1	7.3T	97M	6.9T	1% /leofs/data/sdc1	
'dev/sdd1	7.3T	97M	6.9T	1% /leofs/data/sdd1	
'dev/sde1	7.3T	97M	6.9T	1% /leofs/data/sde1	
/dev/sdf1	7.3T	98M	6.9T	1% /leofs/data/sdf1	
'dev/sdg1	7.3T	98M	6.9T	1% /leofs/data/sdg1	
′dev/sdh1	7.3T	98M	6.9T	1% /leofs/data/sdh1	
/dev/sdi1	7.3T	98M	6.9T	1% /leofs/data/sdi1	
′dev/sdj1	7.3T	98M	6.9T	1% /leofs/data/sdj1	
'dev/sdk1	7.3T	97M	6.9T	1% /leofs/data/sdk1	
/dev/sdl1	7.3T	97M	6.9T	1% /leofs/data/sdl1	
/dev/sdm1	7.3T	97M	6.9T	1% /leofs/data/sdm1	
/dev/sdn1	7.3T	97M	6.9T	1% /leofs/data/sdn1	
/dev/sdo1	7.3T	97M	6.9T	1% /leofs/data/sdo1	
′dev/sdp1	7.3T	97M	6.9T	1% /leofs/data/sdp1	
′dev/sdq1	7.3T	98M	6.9T	1% /leofs/data/sdq1	
'dev/sdr1	7.3T	97M	6.9T	1% /leofs/data/sdr1	
'dev/sds1	7.3T	97M	6.9T	1% /leofs/data/sds1	
'dev/sdt1	7.3T	97M	6.9T	1% /leofs/data/sdt1	
'dev/sdu1	7.3T	97M	6.9T	1% /leofs/data/sdu1	
'dev/sdv1	7.3T	98M	6.9T	1% /leofs/data/sdv1	
dev/sdw1	7.3T	97M	6.9T	1% /leofs/data/sdw1	
/dev/sdx1	7.3T	97M	6.9T	1% /leofs/data/sdx1	
'dev/sdy1	7.3T	97M	6.9T	1% /leofs/data/sdy1	
/dev/sdz1	8.2T	95M	7.8T	1% /leofs/data/sdz1	
′dev/sdaa1	8.2T	95M	7.8T	1% /leofs/data/sdaa1	
′dev/sdab1	9.1T	84M	8.6T	1% /leofs/data/sdab1	
	590T	7.3G	590T	1% /datapool	

Nload Network throughput test

Nload is a real-time network traffic monitoring tool used to verify there are no bottleneck related to the network data transfer both inter and intra cluster.

8 | P a g e

p +61 1300 113 112

-

einfo@hyperscalers.com

Solving Information Technology's Complexity



■ root@osl:/home/leaf11		- a ×
Device ens81f0 (3/8):		
Incoming:		

	***************************************	Curr: 36.39 MBit/s
	***************************************	Avg: 36.59 MBit/s
	***************************************	Min: 35.26 MBit/s
	***************************************	Max: 38.03 MBit/s
	***************************************	Ttl: 1.64 GByte
Outgoing:		

		Curr: 36.63 GBit/s
	*****	Avg: 36.62 GBit/s
	*****	Min: 36.29 GBit/s
	***************************************	Max: 36.67 GBit/s
	***************************************	Ttl: 384.80 GByte

Test Result

Node	write	read
Node 1	1645MB/s	2088MB/s
Node 2	1693MB/s	2111MB/s
Node 3	1682MB/s	2075MB/s

A LeoFS storage system was built with above 3 nodes of model QuantaPlex T22P-4U with totally 68 disks and deliever total write bandwidth 5020MB/s and read bandwidth 6274MB/s.

p +61 1300 113 112

einfo@hyperscalers.com



Sequential Filesystem Read Test

Flexible I/O tool is installed on the host and client to verify the sequential read throughput on the data pool with a block size of 512KB written parallelly with 16 threads simultaneously with an iodepth of 64 requests at a time. The filesystem read bandwidth reached 2.4GB/s which is remarkable for enterprise NAS filesystem storage on HDD with NVMe caching.

3 root@leofs1/home/leofs1
[root@leofs1 leofs1]# sudo fiodirectory=/datapool/Leo-HS-directory/direct=1rw=writebs=512kioengine=libaioiodepth=64runtime=12
0numjobs=16time_basedgroup_reportingname=throughput-test-jobsize=8MB
[root@leofs1 leofs1]# sudo fiodirectory=/datapool/Leo-HS-directory/direct=1rw=readbs=512kioengine=libaioiodepth=64runtime=120
numjobs=16time_basedgroup_reportingname=throughput-test-jobsize=8MB
throughput-test-job: (g=0): rw=read, bs=(R) 512KiB-512KiB, (W) 512KiB-512KiB, (T) 512KiB-512KiB, ioengine=libaio, iodepth=64
fio-3.19
Starting 16 processes
Jobs: 16 (f=16): [R(16)][100.0%][r=2309MiB/s][r=4617 IOPS][eta 00m:00s]
throughput-test-job: (groupid=0, jobs=16): err= 0: pid=2720302: Wed Mar 8 13:45:31 2023
read: IOPS=4610, BW=2305MiB/s (2417MB/s)(27061B/120004msec)
slat (usec): min=1228, max=208115, avg=3462.94, stdev=1076.38 clat (usec): min=6, max=451992, avg=218414.25, stdev=26829.50
Liat (USeC). mini=0, max=45,1592, d0g=210414.23, Stude=20253.00 liat (msec): min=2, max=455, ayg=221.88, stude=27.21
clat (mset). min-s, max-ss, avg-zzi.ob, stuev-z/.zi clat percentiles (mset):
1.00th=[169], 5.00th=[176], 10.00th=[182], 20.00th=[188],
30.00th=[203],40.00th=[223],50.00th=[223],60.00th=[232],
70.00th=[236], 80.00th=[239], 90.00th=[245], 95.00th=[251],
99.00th=[262], 99.50th=[268], 99.90th=[439], 99.95th=[439],
99.99th=[447]
bw (MiB/s): min= 1415, max= 2747, per=99.97%, avg=2304.56, stdev= 7.00, samples=3824
iops : min= 2827, max= 5493, avg=4608.77, stdev=14.01, samples=3824
lat (usec) : 10=0.01%, 20=0.01%
lat (msec) : 4=0.01%, 10=0.01%, 20=0.01%, 50=0.03%, 100=0.04%
lat (msec) : 250=94.67%, 500=5.25%
cpu : usr=0.28%, sys=1.20%, ctx=1073315, majf=0, minf=9703
IO depths : 1=0.1%, 2=0.1%, 4=0.1%, 8=0.1%, 16=0.1%, 32=0.1%, >=64=99.8%
submit : 0=0.0%, 4=100.0%, 8=0.0%, 16=0.0%, 32=0.0%, 64=0.0%, >=64=0.0%
complete : 0=0.0%, 4=100.0%, 8=0.0%, 16=0.0%, 32=0.0%, 64=0.1%, >=64=0.0%
issued rwts: total=553298,0,0,0,0 short=0,0,0,0 dropped=0,0,0,0,0
latency : target=0, window=0, percentile=100.00%, depth=64
Run status group 0 (all jobs):
READ: bw=2305M18/s (2417M8/s), 2305M18/s-2305M18/s (2417M8/s-2417M8/s), io=270618 (29068), run=120004-120004msec

Filesystem Management

The client attached filesystems can be management from a single dashboard providing a seamless operation and management of an enterprise NAS solution.

_	Not secure 192.168.18.103:8088/#/store/file		5 3	🖻 🖈 🗭 🔲 🔕 🗘 Update
ශි	File System			
Service Monitor	New Folder Delete File Layout Query File Slice			
Storage Service	New Folder Delete File Layout Query File Slice	Snapshot Refresh		
Service Cluster	Back Please input path			Search File/Folder Q
Client Server	File	Path	Size Modification Time	Periodic Snapshot Operation
Storage Pool	Leo-HS-directory	/Leo-HS-directory	2023-03-08 09:39:3	3 × 🖻 📿
Block Device				
File System				
Access Controls				
Quota				
NAS Group				
Advanced				
bject Storage				
Account				
ttings				
-				
		к < 1/1 > X јштр 2	20items/page Atotal of 1 articles	



p +61 1300 113 112

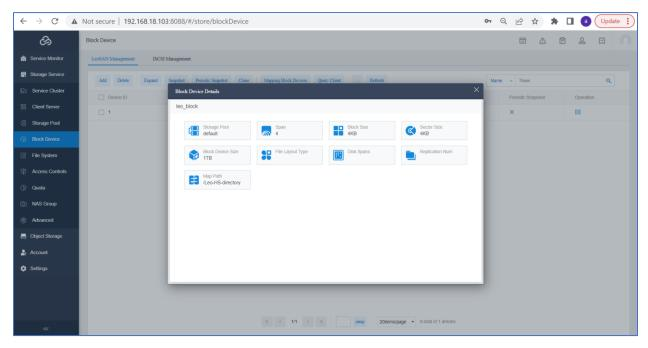
einfo@hyperscalers.com

Solving Information Technology's Complexity



Block SAN ISCSI

The client storage needs for block device (SAN) exposed via iSCSI is an additional feature provided for enterprise customers requiring data-intensive, mission-critical VM storage and backups.



6 RECOMMENDED HARDWARE

S6P 3.5" | S24P-5U

Support up to 1.8 Petabytes with 84x PMR HDD within 5U form factor. Thermal and RVI optimized mechanical design, future proof for 50TB+ HAMR generation. Flexible option for single node / dual node MB to meet different workload needs. Optimized topology with dual SAS card to achieve enhanced performance. Serviceability built in design for painless data center deployment and maintenance.





S5XQ 2.5" | D53XQ-2U

2 CPU Sockets for up to 80 cores using Intel® Xeon® Platinum 8380 Processor 40cores each. 32 Memory slots for up to 8TB DIMM or Up to 12TB DIMM+PMEM (200 series. Storage Option A - 24 Front Storage drive bays 2.5" hot-plug SATA/SAS. Storage Option B - 16 x SATA or SAS and 8 x U.2 NVMe. Storage Option C - 24 x U.2 NVMe. 2 Rear Storage drive bays 2.5" hot-plug NVMe/SATA/SAS drives (optional). 10 PCIe 4.0 Expansion Slots for Network Interface Cards. 2 Dual width accelerators (GPU or FPGA)

https://www.hyperscalers.com/storage/storage-servers/hyperscalers-S5XQ-D53XQ-2U-ice-lake-densest-hyperscale-server-nvme-drives-buy



S6Q | D54Q-2U

Powered by 4th Gen Intel® Xeon® Scalable processors with up to 350W TDP. PCIe 5 ready, supports up to 400GbE networking bandwidth. DDR5 platform. Up to 2x DW accelerators in a 2U chassis for AI inference workloads. Enhanced serviceability with tool-less, hot-swap designs. NEBS compliant for Telco/5G datacenter deployment. Liquid cooling supported.

https://www.hyperscalers.com/storage/storage-servers/S6Q-D54Q-2U-intel-gen4-sapphire-rapids-pcie5-densest-hyperscale-server-nvme-drives-buy



S5P | T22P-4U

Available with either 1 or 2 server nodes(*1). Extremely high density up to 78 HDDs. Optional 2 hot-swappable NVMe for caching. 1 M.2 on board per node for OS redundancy. Dual SAS path design to release the bottle neck of SAS card.

https://www.hyperscalers.com/storage/storage-servers/S5P-T22P-4U





S2PL | D51PL-4U

102 x 3.5" HDD Storage Capacity. Extreme Computing Performance. Screw-less HDD Tray for Efficient Deployment. Flexible and Versatile I/O Scalability. Proprietary 7mm SSD for Fast Booting.

https://www.hyperscalers.com/storage/storage-servers/hyper-converged-D51PL-4U-densest-storage-server-qct-hyper-scale-buy-hyperscale-quanta



S2P | T21P-4U

Single or Dual Server Node Design. HDD/SSD Individually power off. Lower Operating Costs Screwless HDD/SSD. Record Storage Capacity up to 2.34 PB IN 4U. Flexible networking options up to 12x25G Ports

https://www.hyperscalers.com/storage/storage-servers/Quanta-QCT-storage-server-QuantaPlex-T21P-4U-T21P4U-buy-distribution-usa-s2p-tc-hp-apollo-4510-gen10-dell-XA90-super-storage-6047r-compare



LeoFS can be built with almost all storage servers on Hyperscalers website. For interested on high density storage, you can just chose those with as many disk slots as possible. Please note that LeoFS system should be built with all hot swappable disks as online system for production often will have disk defects and disk replacements. The system

p +61 1300 113 112
einfo@hyperscalers.com

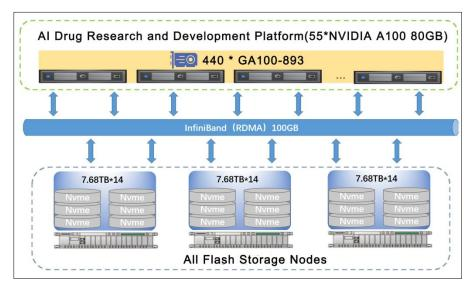
Solving Information Technology's Complexity



must be stopped if disk defects occurred in a storage server with non-hot-swappable data disks or metadata disks. This is something we need to avoid. In addition, no JBOD is recommended.

7 SUCCESSFUL CASES

Successful Case 1 Biopharmaceutics



In this project, 3 storage servers are used, each equipped with 14*7.68TB NVMe disks as the unified shared storage system of the AI drug research and development platform, supporting the front-end 55 NVIDIA A100 80GB computing servers with a total of 440 GPU cards with model GA100-893 for deep training and new drug development.

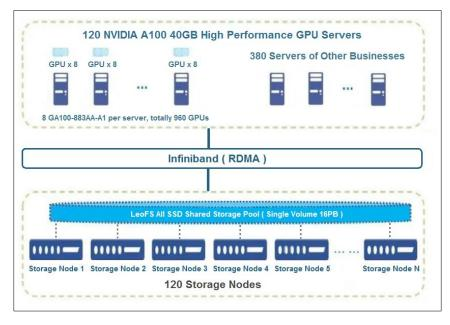
LeoFS Value

- By using RDMA technology and small file aggregation optimization, each NVMe SSD disk in the LeoFS system reaches 4GB/s+ IO bandwidth.
- LeoFS ensures that the performance of a single storage node with only 5 NVMe SSDs to provide an aggregation bandwidth of 20GB/s.
- Supports fast access to tens of millions of small files in the current system, accelerates the process of new drug development.



Successful Case 2 AI Research

System Diagram

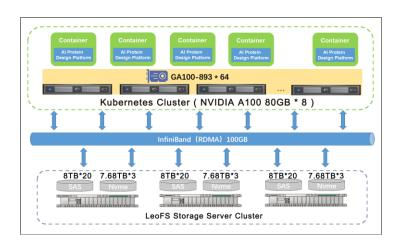


LeoFS Value

A LeoFS with all SSD was built to provide a high-performance data storage base for the AI research institute. The system provides more than 200W IOPS, with a bandwidth of over 100 GB/s, and stores nearly 10 billion files. It supports 500 front-end computing servers, including 120 NVIDIA A100 40GB high-performance GPUs servers with total 960 GA100-883AA-A1 online services.

Successful Case 3 AI Protein Design

System Diagram



LeoFS Value

standard X86 servers, each with 3*7.68TB NVMe + 20*8TB SAS disk drives, are used to build a set of LeoFS system to support Kubernetes cluster and stores tens of billions of small files of tens of kilobytes and provides concurrent access support for deep learning of the AI protein design platform, meets the high bandwidth and low latency small file access characteristics of GPU or CPU computing clusters in AI training. In this project, when

p +61 1300 113 112
einfo@hyperscalers.com

Solving Information Technology's Complexity



computing resources on 64 GA100-893 GPUs are maximized, LeoFS can still provide stable data access performance even with billions of files, effectively improving training efficiency.

8 References

Company Name: Hyperscalers Pty., Ltd. Address: 10 of 65 Tennant Street Fyshwick ACT 2609 Australia. Tel: +61 1300 113 112 www.hyperscalers.com

Solutions (hyperscalers.com)

Company Name: LoongStore Technology(Beijing) Co., Ltd.

Address: Room 502, Satellite Building, No 63 Zhichun Road, Haidian District, Beijing China.

Tel: 400-803-6006

LeoFS_Installation_Guide.docx

LeoFS_WhitePaper.docx

www.leofs.info

https://leofs.snazzydocs.com/

http://www.loongstore.com.cn

Index

В	
Base Product Deployment	7
I	
Introduction	4

R